

The Boggs Center on Developmental Disabilities

New Jersey's University Center for Excellence in Developmental Disabilities Education, Research, and Service New Jersey's Leadership Education in Neurodevelopmental and Related Disabilities Program

EXPLORING POSSIBILITIES & SUPPORTS: AN INFORMATION GATHERING TOOLKIT

This resource provides people with developmental disabilities, family members, and Support Coordinators with tools to use when exploring life possibilities and planning for supports. The information gathered can be used, together with conversations, to inform the person-centered planning process and development of the Person-Centered Planning Tool and New Jersey Individualized Service Plan.



INSIDE YOU'LL FIND:

Relationship Map 2
Great Things About Me 3
Likes and Dislikes
Rituals and Routines 5
Good Day/Bad Day6
How the Person Communicates
Looking Back/Looking Forward8
Life Trajectory Tool
Mapping Relationships Tool
Integrated Supports Star
• Quick Guides in the Life Experience Series

RELATIONSHIP MAP

Family



Friends and Non-paid Relationships

Based on concepts, principles, and materials by The Learning Community for Person Centered Practices: http://tlcpcp.com

Supporters at work, school, or other service setting

GREAT THINGS ABOUT ME

What are some things the person likes or admires about themself? What are things others say they like and admire about him/her? What are some of the person's proudest moments?



LIKES

What things does the person like to do? What places does the person like to go?

DISLIKES

What things does the person not enjoy doing? Are there places the person prefers to avoid?

RITUALS AND ROUTINES

Does the person have any specific things that need to happen to feel happy, calm and comfortable? Think about the rhythms, patterns, and routines that make things work best for him/her. Consider rituals and routines in the morning, evening, around transitions between places or activities, celebrations, and religious/cultural practices.



GOOD DAY

What would make for a perfect day? What happens when everything goes right? Where is he/she? Who is there? What is he/she doing? What things happen that really help the person have a wonderful day?

BAD DAY

What would make for the worst day possible? What happens when everything goes wrong? Where is he/ she? Who is there? What is he/she doing? What things really bug the person?





HOW THE PERSON COMMUNICATES

All people communicate feelings without using words. Please share how the person communicates feelings in various situations and offer advice on how others can best support them at those times.

What is happening?

What is happening around the person?

What does the person do?

What does

the person do

(expressions,

behavior)?

What do we think it means?

What is the person trying to communicate?

What should we do?

How do we support the person to feel better?

LOOKING BACK

My Story

What are the pivotal experiences in the person's life that have helped define who they are as a person? These can be happy, sad or otherwise impactful events that helped shape what is most important to the person.

LOOKING FORWARD

My Vision for the Future

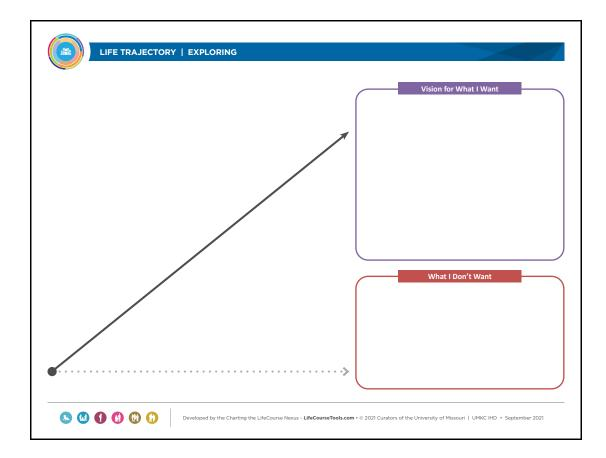
What does the best possible future look like? If no barriers existed, what job or activity would the person want to have during the day? Where would he/she live? Who would he/she live with or be near? What groups and activities would he/she be involved with in the community? What relationships would he/she have?

LIFE TRAJECTORY TOOL

Use the Life Trajectory Tool to explore the things that are going well and identify what might be preventing someone from achieving the vision for a good life.

Here's how:

- Record experiences that could help the person move closer toward goals in the space above the arrow.
- Record experiences that might be preventing the person from reaching their goals in the space below the arrow.
- Use the boxes on the right side of the worksheet to record the visions for what the person wants and doesn't want for their life.



Developed by the Charting the LifeCourse Nexus, UMKC Institute for Human Development

A full-size version of this tool, tip sheet with further guidance, and video tutorial are available on the Charting the LifeCourse Nexus website: <u>https://www.lifecoursetools.com/lifecourse-library/foundational-tools/person-centered/</u>

MAPPING RELATIONSHIPS TOOL

Use the Mapping Relationships Tool to help identify the important people in someone's life, the ways they provide support, and who may be able to fill those roles in the future when others are no longer able.

Here's how:

- Explore who the person enjoys spending time with, makes them feel loved, and knows them best in the **Caring About** section.
- Identify those who help meet the person's needs in the **Caring For** section.
- Use the columns to record those who currently serve in a role, who may do so in the future, and any next steps for maintaining or building new relationships.

	ELATIONSHIPS		
	Who serves in this role now?	Looking Ahead	Next Steps
Shares Love, Affection and Trust			
Spends Time and Creates Memories Together			
Knows about Personal Interest, Traditions, Cultures			
	Who serves in this role now?	Looking Ahead	Next Steps
Supports Day-to-Day Needs			
Ensures Material and Financial Needs are Met			
Connects to Meaningful			
Relationships and Roles			

Developed by the Charting the LifeCourse Nexus, UMKC Institute for Human Development


A full-size version of this tool and tip sheet with further guidance are available on the Charting the LifeCourse Nexus website: <u>https://www.lifecoursetools.com/lifecourse-library/foundational-tools/person-centered/</u>

INTEGRATED SUPPORTS STAR

Use the Integrated Supports Star to help someone map out current services and supports, problem solve around a specific need, or plan for next steps.

Here's how:

- Decide on the purpose for using the Star.
- Record the person's name in the center if you are mapping supports or the issue or goal if problem-solving.
- Record ideas or resources in each section of the star to capture how needs are or can be met using a variety of supports.




Developed by the Charting the LifeCourse Nexus, UMKC Institute for Human Development


A full-size version of this tool, tip sheet with further guidance, and video tutorials are available on the Charting the LifeCourse Nexus website: <u>https://www.lifecoursetools.com/lifecourse-library/integrated-supports-star/</u>

QUICK GUIDES IN THE LIFE EXPERIENCE SERIES


Quick Guides in the Life Experience Series provide questions to ask, options to consider, and things to discuss during specific life stages.



Focus on Transition to Adulthood offers questions to help guide planning for the move from childhood to young adulthood and from school to adult life.



Focus on Adulthood provides questions to help someone continue and grow throughout adulthood, the longest stage of life.



Focus on Aging provides questions to make choices and guide planning for experiences that make later life enjoyable and productive.

Quick Guides in the Life Experience Series are available on the Charting the LifeCourse Nexus website:

https://www.lifecoursetools.com/lifecourse-library/exploring-the-life-stages/

Preparation of this resource was supported by the New Jersey Department of Human Services, Division of Developmental Disabilities. November, 2021

RUTGERS

Robert Wood Johnson Medical School

The Boggs Center on Developmental Disabilities Department of Pediatrics Rutgers, The State University of New Jersey Liberty Plaza, 335 George Street New Brunswick, NJ 08901

rwjms.rutgers.edu/boggscenter p. 732-235-9300 f. 732-235-9330

